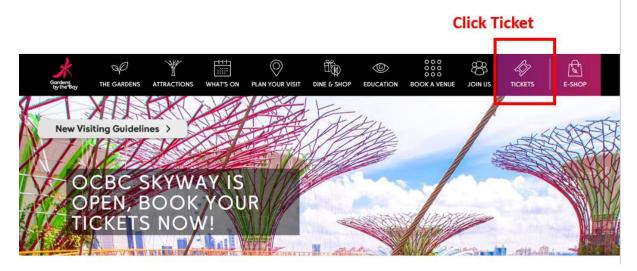
# Gardens by the Bay – Time-Slot Booking Guide

Please find below the steps for the booking of the time-slot through our website.

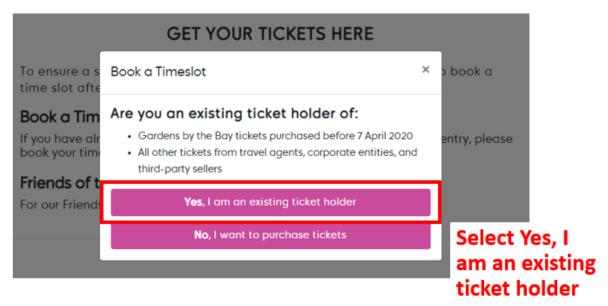
Step 1 - Visit our website at <u>https://www.gardensbythebay.com.sg/en.html</u> and Click on the "**Tickets"** Icon



Step 2 - Click "here" under Book a Time Slot

Gardens by the Bay	
	GET YOUR TICKETS HERE
	To ensure a safe and enjoyable experience, all visitors are required to book a time slot after you have purchased your ticket.
	Book a Time Slot If you have alread purchased your ticket, or entitled to a complimentary entry, please book your time slochere. Friends of the Gardens For our Friends of the Gardens, please click here.

Step 3 - Select "Yes, I am an existing ticket holder"



### Step 4 - Select "Ticket Holders without Time Slots"

## BOOK YOUR TIME SLOT HERE

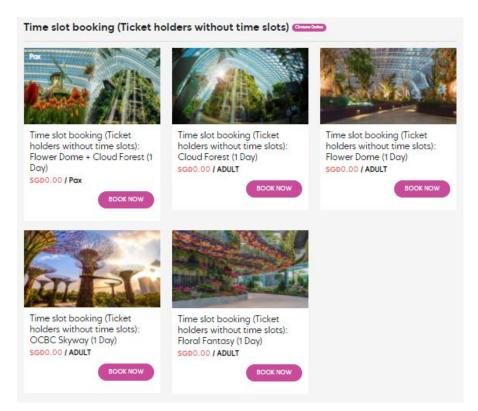
If you have already purchased your ticket, or entitled to a complimentary entry, please book your time slot below.

If you would like to purchase a ticket, please click here.



Select Ticket Holders without Time Slots

### Step 5 - Select your package and click "Book now"



#### Step 6 - Fill in the number of pax & select your date and time of visit and submit booking

Time slot booking (Ticket holders without time slots): Flower Dome + Cloud Forest (1 Day)
Time slot booking (Ticket holders without time slots): Flower Dome + Cloud Forest (1 Day) (Pax)
SGD0.00 / Pax Select Guantity
Number of Visitors
Select Visit Date
YYYY-MM-DD
Note: This category is for tickets purchased fram Gardens by the Bay before 7 April 2020 and all other tickets fram travel agents, corporate entities, and third-party sellers.
Cloud Forest
Admission time slot
Rower Dome
Admission time slot
Admission time slot -
SUBMIT BOOKING
Details +
Terms & Conditions